

Coffee System Classic Traditional espresso machine, 2 groups, 10,1 liter boiler

ITEM #		
MODEL #		
NAME #		
SIS #		
AIA #		



602633 (CLASSIC2)

Traditional Espresso Machine, 2 groups, 230V/50Hz Mono, 10,1 liter boiler, 2 independent control boxes with 4 programmable dosing program, manual water & steam, automatic cleaning cycle, stainless steel body

602634 (CLASSIC2)

Traditional Espresso Machine, 2 groups, 10,1 liter boiler, 2 independent control boxes with 4 programmable dosing program, manual water & steam, automatic cleaning cycle, stainless steel body

Short Form Specification

Item No.

Traditionnal 2 groups espresso machine with large steam boiler. Elegant lines and reliable technologies appreciated by coffee professionals, the CLASSIC model is made more attractive by its quality/ price ratio. Designed for rugged commercial application, the CLASSIC is the perfect traditional espresso machine to ensure an excellent quality espresso result, consistency and high performance during rush period.

Main Features

- The CLASSIC Elegant lines and reliable technologies appreciated by coffee professionals, the CLASSIC model is made more attractive by its quality/ price ratio. The CLASSIC is the perfect traditional espresso machine to ensure an excellent quality espresso result, and consistency even during the busiest periods of the day.
- With its easy operation and serviceability, the Classic offers technical features ensuring outstanding coffee throughout the day.
- Heavy duty components and welded construction, a direct mounted boiler group head for thermal stability and reliable extraction, easy access to components for uncomplicated servicability, and unlimited steam.
- Single boiler: 1 Large copper boiler with Heat exchanger technology with 330ml internal boiler.
- Maestro brew group: directly to boiler group heads are mounted for shot temperature stability.
- Large cup warming capacity: integrated cup warmer on the top of the machines.
- 4 programmable volume keys per group + Semi-automatic key for each group for manual control.
- Automatic cleaning program.
- 2 stainless steel Steam arms / 2 Steam switches on, off and pulse positions.

Construction

- Stainless steel body.
- 2 groups 10.1 liter boiler.
- Built-in cup warmer.

Included Accessories

- 1 of Filter holder for one cup (only PNC 871002 for 602633)
- 2 of Filter holder for two cups PNC 871003 (only for 602633)

Optional Accessories

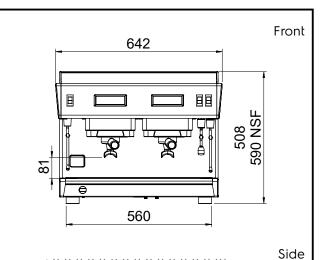
Optional Accessories		
 Filter holder for one cup 	PNC 871002	
 Filter holder for two cups 	PNC 871003	
 Filter holder for three cups 	PNC 871004	
 Knock box drawer for 2-group machines 	PNC 871006	
 Knock box drawer for 3-group machines 	PNC 871007	
 Filter for one cup, 12 gr 	PNC 871017	
 Filter for two cups, 18 gr 	PNC 871018	
• Stainless steel knock box drawer	PNC 871019	
Raised feet kit	PNC 871041	

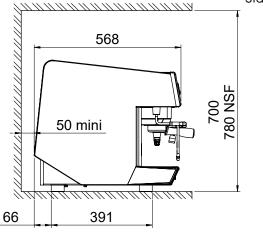
APPROVAL:

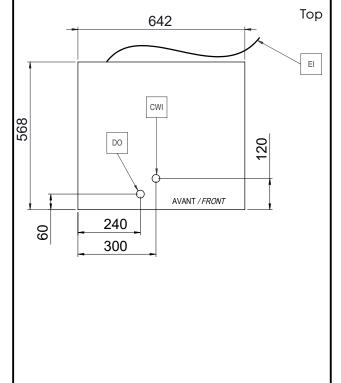




Coffee System Classic Traditional espresso machine, 2 groups, 10,1 liter boiler







Electric

Supply voltage:

602633 (CLASSIC2) 230 V/1N ph/50 Hz

602634 (CLASSIC2) 230/400 V/3N/1N ph/50 Hz

Electrical power max.:

602633 (CLASSIC2) 3 kW **602634 (CLASSIC2)** 4.7 kW

Plug type:

Water:

Cold water temperature

(min/max): 5 / 60 °C

Key Information:

External dimensions, Width: 642 mm
External dimensions, Depth: 568 mm
External dimensions, Height: 508 mm
Net weight: 55 kg

Shipping volume:

602633 (CLASSIC2) 0.74 m³ **602634 (CLASSIC2)** 0.69 m³

Sustainability

Current consumption:

602633 (CLASSIC2) 13 Amps

602634 (CLASSIC2) ISO 9001; ISO 14001 Amps

